## PENDANT PLUS PORCELAIN ENAMEL 60" x 30" x 16 5/8" BATHTUB



2520 RH Drain, Slip-Resistant 2521 LH Drain, Slip-Resistant

## **DESCRIPTION:**

The Pendant Plus is a 60" x 30" x 16 5/8" deep soaker — 2" deeper than the standard 5' bathtub. The Pendant Plus bathing area is full size with a 15" soaking depth. The Pendant Plus has a 35 degree lumbar support for a more comfortable bathing experience. Construction is one piece heavy gauge seamless steel with an acid resistant porcelain enamel finish. The Pendant Plus weighs 74 lbs., easy to install into bathtub alcove - "just set it and level it". The full length support pad offers added strength and sound deadening. This product is compatible or complies with ASME A112.19.1/CSA B45.2 (Standard for Enameled Steel Plumbing Fixtures), ADA (American Disabilities Act), ASTM F 462 (Safety Specification for Slip Resistant Bathing Facilities), WW-P 541 (U.S. Military Federal Specification), HUD-FHA-VA, LEED, and the Buy American Act, as applicable when installed accordingly. Available in white, bone and biscuit colors with a right and left drain. Made in the USA.

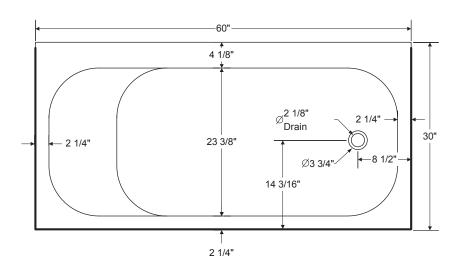
Weight: 74 lbs

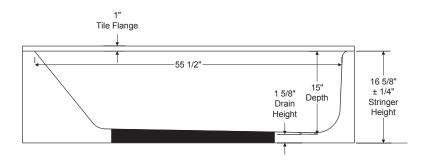


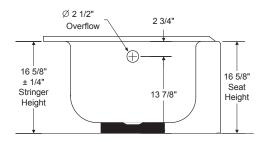
## PENDANT PLUS PORCELAIN ENAMEL 60" x 30" x 16 5/8" BATHTUB

Pendant Plus 5' Bathtub 60" x 30" x 16 5/8" Weight: 74 lbs Standard Outlet

2520 RH Drain, slip-resistant 2521 LH Drain, slip-resistant









Complies with:

All fixtures are compatible or comply with ANSI, ASME, CSA, WW-P 541, HUD-FHA-VA, LEED and the "Buy America Act" where applicable when installed accordingly.

## Standard Features:

Full length sound deadening pad Slip resistant bottom Set it and level it

Made in the USA

All Dimensions +\- 1/8" unless otherwise noted. Dimensions shown are for reference.

Actual dimensions may vary slightly and should be checked prior to installation